

An Emerging Supplier of **Heavy Rare Earths & Niobium**







DY6 Project Update

121 Mining Investment | Cape Town | 5-6 February 2024



ASX:DY6

Building a Portfolio of Critical Minerals Projects

- Large suite of critical metals projects in Malawi highly prospective for Rare Earths, Niobium and Lithium
- Machinga HREE-Nb
 - Completion of maiden drilling program for 4,543m
 - Project area recently increased to 197km²
- Salambidwe REE-Nb
 - Comprehensive geochemical and geophysics program completed
- Tundulu REE Carbonatite Ring Complex
 - Application for EPL covering 91.5 km²
 - Historical drilling incl. 41m @ 3.7% TREO, from 8m
- Mzimba Lithium
 - Application for EPL covering 710km²
- Karonga Lithium
 - Application for EPL covering 36.5km²
 - Option to acquire an 80% interest in an adjacent (granted) licence (39km²)
- Ngala Hill PGEs, Cu & Ni

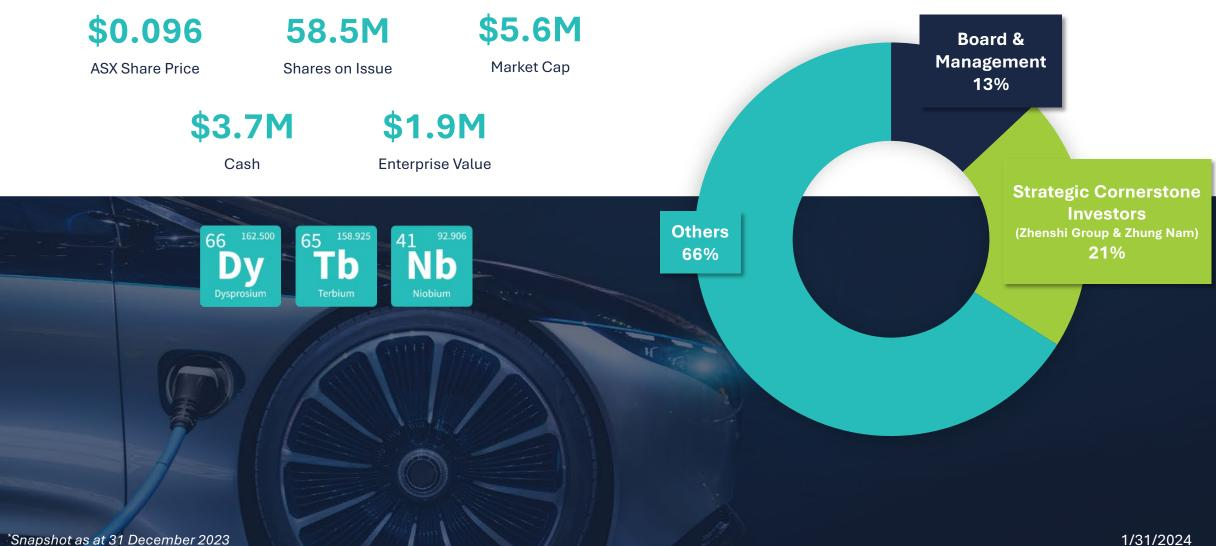


Corporate Snapshot ASX:DY6

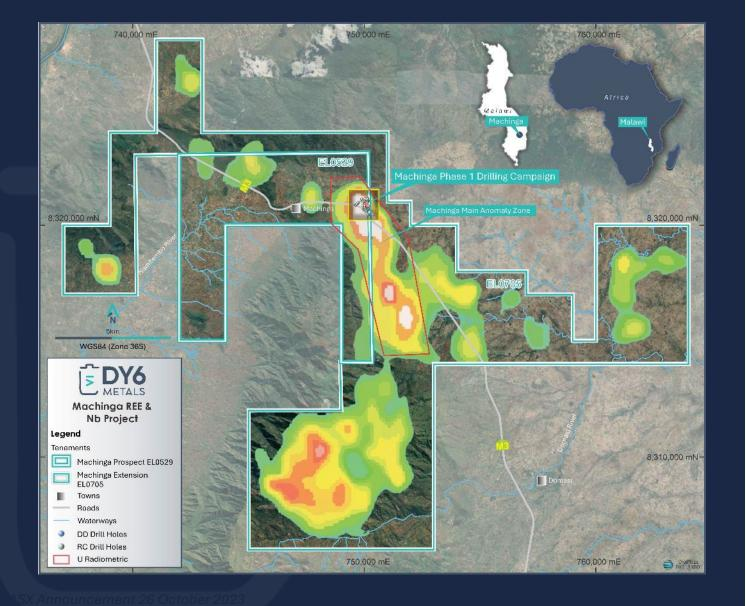


CAPITAL STRUCTURE*

SHAREHOLDERS*



Machinga Drilling





- Drilling program targeted the Machinga main northern anomalous zone following 260 soil sampling program
- RC drill hole program within EL0529 followed historic drill results for 4,000m
- Successful completion of maiden drilling program for total 4,543m at Machinga HREE and Nb project
- Machinga REE mineralised system contains elevated Dy & Tb (~3.7% of TREO)*, essential minerals for the EV traction motor

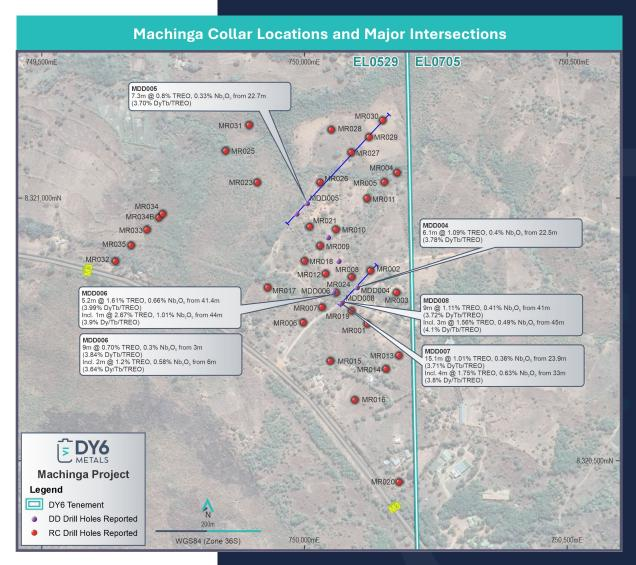
TREO = Total Rare Earth Oxides – La, Ce, Pr, Nd, Sm, Eu, Gd, Tb, Dy, Ho, Er, Tm, Yb, Lu, Y Oxide HREO = Heavy Rare Earth Oxides –Tb, Dy, Ho, Er, Tm, Yb, Lu, Y Oxide DyTb:TREO = (Dy+Tb)/TREO * 100 MREO:TREO = (Nd+Pr+Dy+Tb)/TREO *100

*Average basket of rare earths of all DY6 RC drill assays @ > 0.5% TREO

Machinga HREE-Nb: Phase 1 Drilling Completed

- **High grade HREE-Nb results** confirmed from 3,643m RC and 900m DD drill holes within EL0529 and consistent with Globe (ASX: GBE) historic drill results for 4,000m
- Significant assay results include:
 - 13m @ 0.65% TREO, 0.25% Nb from surface; incl. 1m @ 1.06% TREO, 0.37% Nb from 7m, and 1m @ 1.28% TREO, 0.42% Nb from 9m (MR019)
 - 7m @ 1.42% TREO with 0.49% Nb from 65m (MR011)
 - 15.1m @ 1.01% TREO, 0.36% Nb from 23.9m incl. 4m @ 1.75% TREO, 0.63% Nb from 33m drilled downdip (MDD007)
- HREE enrichment, exhibiting high grade Nb
- Widespread HREE mineralisation showing continuity into newly granted licence area (EL0705)





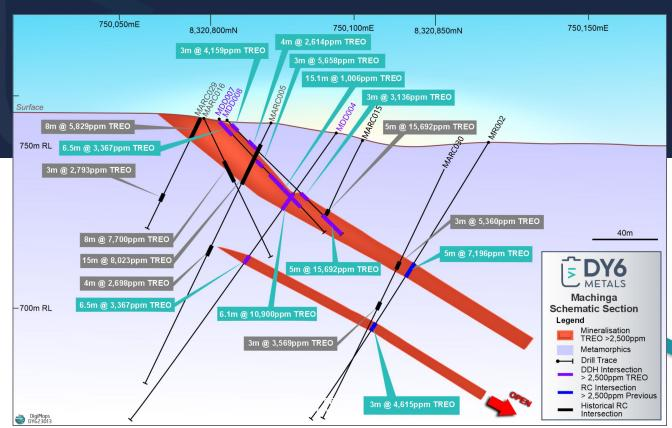
Machinga Intersections

Results of DD confirm elevated high value:

~3.7% DyTb of TREO

~29% HREO:TREO

Cross section demonstrates excellent continuity with radiometrics predicting the mineralised higher-grade zones with accuracy during drilling



MDD007 30.81 -35.22m



Open to the NE into licence EL0705

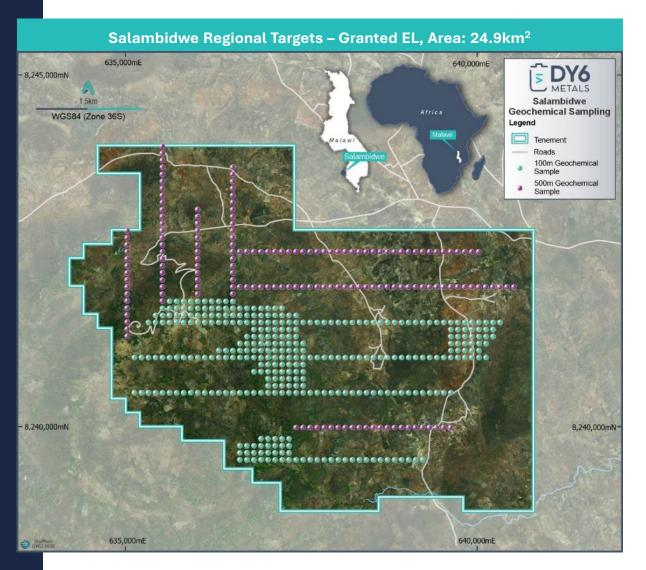




Salambidwe REE & Nb Project

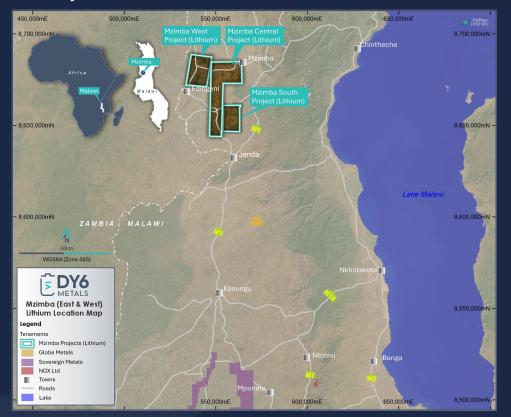
- The Salambidwe project presents extremely prospective target with historic rock chips results including 2.05% TREO
- Virgin REE prospect never been drill tested!
- Comprehensive geochemical sampling program completed within the 24.9km² boundary tenement
- Ground radiometric survey and geological mapping completed
- High resolution AEM (Airborne Electro-Magnetic) survey completed
- Results expected in Q1, 2024





Mzimba Lithium Project

- Application pending for exclusive prospecting licence covering 710km²
- Multiple pegmatites observed up to 500m in length with varying widths with potential to host lithium mineralisation
- 7 reconnaissance rock chip samples submitted for assay







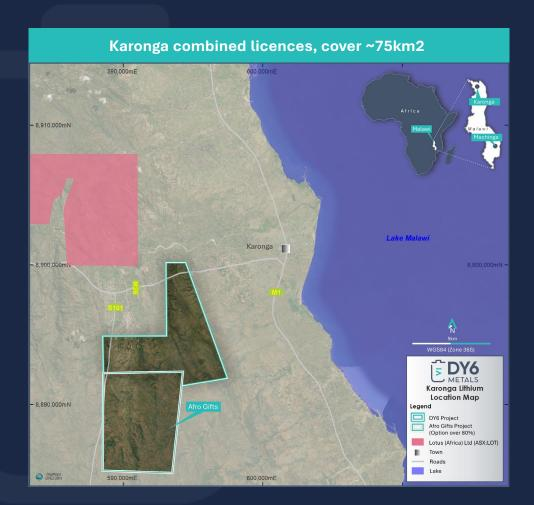
Observation of Lepidolite Micas and pegmatite matrix




*Disclaimer: The Company notes that pegmatites contain varying abundances of typical LCT pegmatite non-Li-bearing minerals, predominantly feldspar, quartz, muscovite mica (as a group also referred to as Aplite) and accessory tourmaline. Investors should note that while LCT pegmatites are a known host for accessory lithium bearing minerals such as spodumene, it is also known that this is not a universal association. Visual observations of the presence of rock or mineral types and abundance should never be considered a proxy or substitute for petrography and laboratory analyses where mineral types, concentrations or grades are the factor of principal economic interest. Visual observations and estimates also potentially provide no information regarding impurities or deleterious physical properties relevant to valuations. At this stage it is too early for the Company to make a determinative view on the abundances of any of these minerals. These abundances will be determined more accurately through petrography, assay, and XRF analysis. The observed presence of pegmatite does not necessarily equate to lithium mineralisation. It is not possible to estimate the concentration of mineralisation by visual estimation and this will be determined by chemical analysis.

Karonga Lithium Project

- Application pending for exclusive prospecting licence covering 36.2km²
- DY6 also has a 6-month option to acquire an 80% interest in the Afro Gifts Li Project (adjacent)

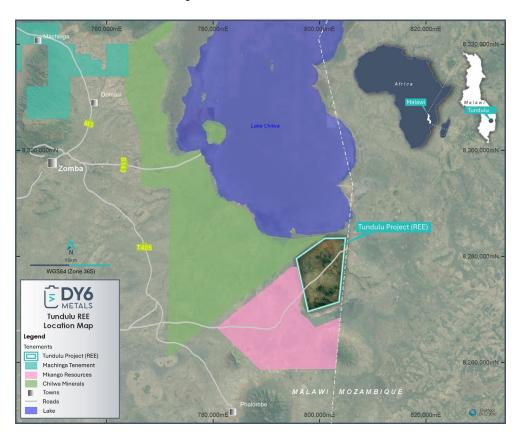


- Afro Gifts Li Project located in Northern Malawi adjacent to DY6, a granted licence covering a total area of 39km²
- ASX:DY6
- The reconnaissance sampling focused on pegmatite intrusions which are traceable for up to a km within the Karonga Lithium Project
- 10 reconnaissance rock chip samples taken from pegmatite outcrops and submitted for assay



Tundulu REE Carbonatite Complex


- Application pending for exclusive prospecting licence covering 91.5 km²
- 50km ESE of Zomba and complements DY6 Machinga HREE and Nb Project





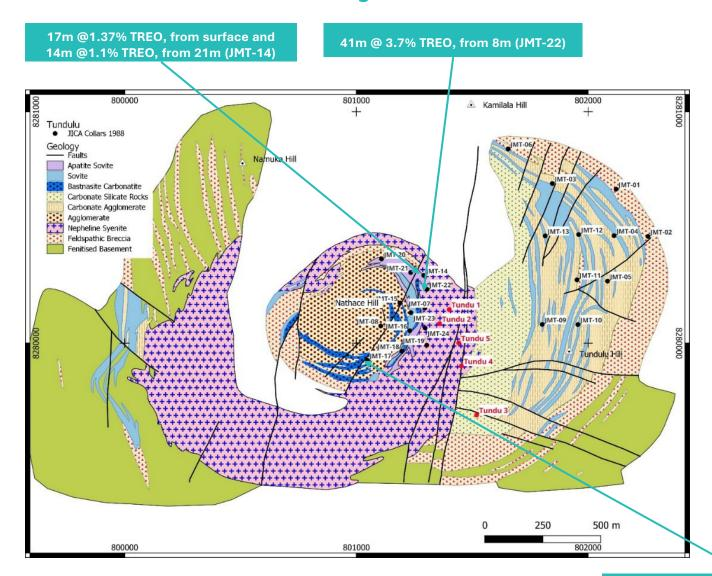






ASX:DY6

Tundulu REE Project





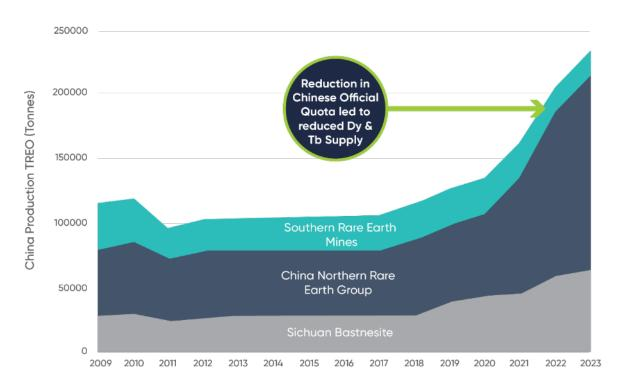
- Tundulu geological structure is an Apatite rich REE Carbonatite occurrence, mainly Bastnaesite
- 24 shallow 50m drill holes for 1200m at Nathace and Tundulu by JICA* in 1988
- REE mineralized zones defined with best intersection at JMT-22 for 41m @ 3.7% TREO, from 8m
- Strong anomalous values of Nd & Pr concentrated at Nathace Hill
- Mota-Engil and Optichem undertook 55 holes drilled for 7002 m in 2014/15
- Assays from reconnaissance samples are pending and a comprehensive soil program begins after granting of licence to DY6

Market Opportunity

ASX:DY6

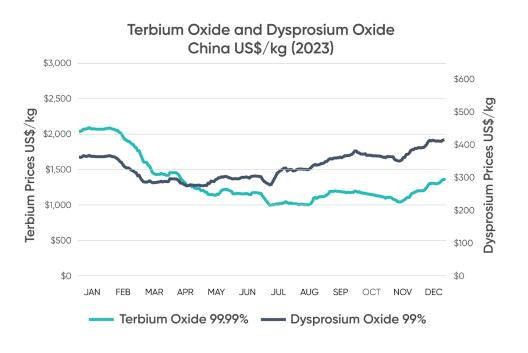
ADDITIONAL STABLE HREE SUPPLY REQUIRED TO REDUCE DEPENDENCY

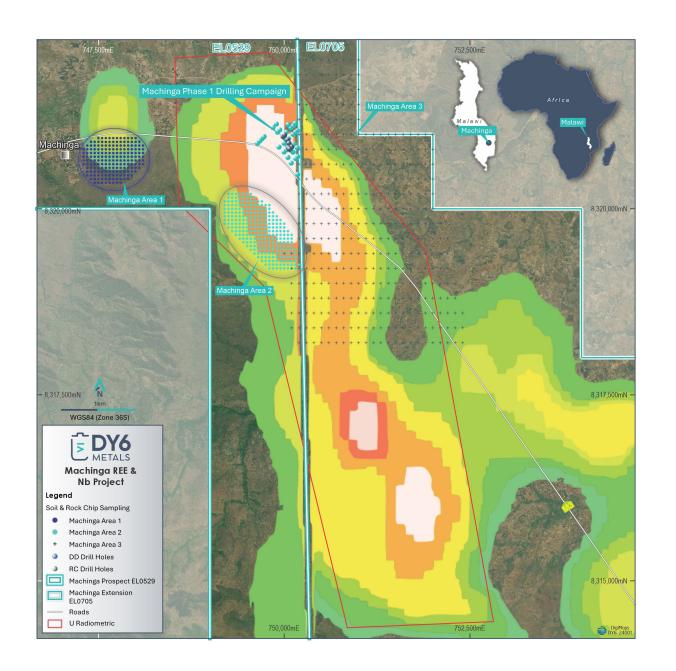
 China and Myanmar currently responsible for >90% of global Dy and Tb mine production and >99% is refined in China



DYSPROSIUM AND TERBIUM PRICES

- Government-led crackdown on unsustainable mining operation is shrinking domestic production
- Dy and Tb supply will not keep up with forecast demand and new sources of supply will be needed!





Next Steps



MACHINGA

- Soil sampling plan in extended EL0705 targeting the NE and southern anomaly zone
- Identification of future drill targets for implementation of Phase 2
- Mineralogy investigation and preliminary Metallurgy testwork begins Q1

2

SALAMBIDWE

 Report assay results of geochemical sampling program and airborne radiometric survey



KARONGA & TUNDULU

 Comprehensive soil geochemical sampling programs (subject to grant of licence applications)



DY6 Future Work Program

Additional drill testing is planned pending results of soil and rock chip sampling

	Q4 2023				Q1 2024		Q2 2024			Q3 2024	
	ост	NOV	DEC	JAN	FEB	MAR	APR	MAY	JUN	JUL	AUG
MACHINGA			RC & DD Drilling Results Complete								
			Soil Sampling & Assays					_			
	Mineralogy, Composite Sample & Testwork Preparation										
SALAMBIDWE	Mapping, Radiometrics, Soil & Rock Chip Sampling Complete			Assay Results							
NGALA HILL									Geophysics, Mapping, Soil & Rock Chip Sampling		
LITHIUM PROJECTS	Ge					apping, Soil & Sampling					
TUNDULU				apping, Soil & Sampling							

Board & Management













Mr Lloyd Kaiser





Mr Dan Smith

Mr Myles Campion Mr John Kay

vears'

M&A

gained

private

ASX.

Dr Nannan He

Chief Executive Officer

Mr Troth Saindi

Senior Exploration

Geologist

Mr Allan Younger **Technical Consultant**

Non-Executive Chairman Non-Executive Director

Non-Executive Director

experience

resources

both

and

equity capital markets,

through

inhouse roles in Australia

and the UK. He has

previously held a number

of non-executive and

company secretarial roles

for ASX listed mining and

energy companies and

has advised on over a

dozen IPOs/RTOs on the

practice

and

Non-Executive Director

Dr He has over 10 years' experience geosciences, material trading, exploration and resources investment. Dr He holds a PhD in Geochemistry from Curtin University, a MS in Geochemistry Hokkaido University, and a BS in Mineral Resource Exploration

Mr Kaiser has cumulated 30 years' experience in the resources industry and has a long track record in senior executive marketing roles with extensive international trade of a range of mineral commodities. Lloyd has spent the last 10 years with Arafura Rare Earths where he held multiple GM roles in process technology, project engineering & Sales and Marketing.

Mr Saindi holds a Master of Science degree in Economic Geology and a of Science Bachelor honours degree Geology. He has 17 years' experience in the mineral resource sector. From 2013 to August 2023, Mr Saindi worked as Group Geologist with AIM listed Bushveld Minerals Ltd managing several exploration and mining projects.

Geologist with 40+ years' experience in all facets of the resources industry and most commodities. Specialist explorer highly experienced in target generation and project Advanced generation. expertise in multi-element geochemistry application and Interpretation.

Mr Smith is currently nonexecutive director for several companies on AIM/ASX operating in the resources sector, with a focus on critical minerals, and has been heavily in involved project and origination Smith evaluation. Mr holds a Bachelor of Arts, Fellow of the Governance Institute of Australia, and has over 15 vears' primary and capital secondary markets expertise.

Mr Campion has over 30 Mr Kay has more than 15 years' experience in the natural resources sector, including exploration geology, resource analysis, fund management, equities research and project and debt financing. He is currently Executive Chairman and Interim CEO of Europa Metals Ltd (AIM:EUZ).

chemical from Jilin University.

1/31/2024

SDY6 METALS

Contact Details

Mr Lloyd Kaiser

CEO

lloyd.kaiser@dy6metals.com

ASX:DY6

DY6 Metals Ltd Level 8, 99 St Georges Terrace Perth WA 6000



www.dy6metals.com

Mr John Kay

Non-Executive Director & Company Secretary

1/31/2024

john.kay@dy6metals.com

Disclaimer

The material in this presentation has been prepared by DY6 Metals ("Company"). This presentation may not be reproduced, redistributed or passed on, directly or indirectly, to any other person, or published, in whole or in part, for any purpose without prior written approval of the Company. This presentation and the material contained in it is for information purposes only. This presentation is not an offer or invitation for subscription or purchase of, or a recommendation in relation to, securities in the Company and neither this presentation nor anything contained in it shall form the basis of any contract or commitment. This presentation may not be distributed in any jurisdiction except in accordance with the legal requirements applicable in such jurisdiction. Recipients should inform themselves of the restrictions that apply in their jurisdiction. Failure to do so may result in a violation of rules in such a jurisdiction. This presentation is not financial product or investment advice. It does not consider the investment objectives, financial situation and particular needs of any investor. Before making an investment in the Company, an investor or prospective investor should consider whether such an investment is appropriate to their particular investment needs, objectives and financial circumstances, seek legal and taxation advice as appropriate and consult a financial adviser if necessary.



This presentation may contain forward-looking statements. Forward-looking statements include those containing such words as "anticipate", "estimates", "forecasts", "should", "could", "may", "ideal", "intends", "will", "expects", "plans" or similar expressions. Such forward-looking statements are not guarantees of future performance and involve known and unknown risks, uncertainties, assumptions and other important factors, many of which are beyond the control of the Company, its directors and management that could cause the Company's actual results to differ materially from the results expressed or anticipated in these statements. The Company cannot and does not give any assurance that the results, performance or achievements expressed or implied by the forward-looking statements contained in this announcement will actually occur and investors are cautioned not to place undue reliance on these forward-looking statements. The Company does not undertake to update or revise forward looking statements, or to publish prospective financial information in the future regardless of whether new information, future events or any other factors affect the information contained in this presentation, except where required by applicable law. It is believed that the expectations reflected in these statements are reasonable, but they may be affected by a range of variables and changes in underlying assumptions which could cause actual results or trends to differ materially. The Company does not make any representation or warranty as to the accuracy of such statements or assumptions.

This presentation has been prepared by the Company based on information currently available to it. No representation or warranty, express or implied, is made as to the fairness, accuracy, completeness or correctness of the information, opinions and conclusions contained in this presentation. To the maximum extent permitted by law, none of the Company or its subsidiaries or affiliates or the directors, employees, agents, representatives or advisers of any such party, nor any other person accepts any liability for any loss arising from the use of this presentation or its contents or otherwise arising in connection with it, including without limitation, any liability arising from fault or negligence on the part of the Company or its subsidiaries or affiliates or the directors, employees, agents, representatives or advisers of any such party.

Cautionary Statement – Observance of Pegmatites

The Company notes that pegmatites contain varying abundances of typical LCT pegmatite non-Li-bearing minerals, predominantly feldspar, quartz, muscovite mica (as a group also referred to as Aplite) and accessory tourmaline. Investors should note that while LCT pegmatites are a known host for accessory lithium bearing minerals such as spodumene, it is also known that this is not a universal association. Visual observations of the presence of rock or mineral types and abundance should never be considered a proxy or substitute for petrography and laboratory analyses where mineral types, concentrations or grades are the factor of principal economic interest. Visual observations and estimates also potentially provide no information regarding impurities or deleterious physical properties relevant to valuations. At this stage it is too early for the Company to make a determinative view on the abundances of any of these minerals. These abundances will be determined more accurately through petrography, assay, and XRF analysis. The observed presence of pegmatite does not necessarily equate to lithium mineralisation. It is not possible to estimate the concentration of mineralisation by visual estimation and this will be determined by chemical analysis.

Competent Persons' Statement

The information in this presentation that relates to exploration results, mineral resources or ore reserves is based on information compiled by Mr Allan Younger, who is a Member of the Australasian Institute of Mining and Metallurgy. Mr Younger is a consultant of the Company. Mr Younger has sufficient experience which is relevant to the style of mineralisation and type of deposits under consideration and to the activity that he is undertaking to qualify as a Competent Person as defined in the 2012 edition of the `Australian Code for Reporting Exploration Results, Mineral Resources and Ore Reserves' (the JORC Code). Mr Younger consents to the inclusion of this information in the form and context in which it appears in this report. Mr Younger holds shares in the Company.

The exploration results contained in this presentation were first reported by the Company in its prospectus dated 3 April 2023 and announced to ASX on 27 June 2023, 6 July 2023, 12 September 2023, 3 October 2023, 10 October 2023, 26 October 2023, 4 December 2023, 15 December 2023, 29 December 2023 and 3 January 2024. The results were reported in accordance with the 2012 edition of the "Australasian Code for Reporting of Exploration Results, Mineral Resources and Ore Reserves". The Company confirms that it is not aware of any new information or data that materially affects the information included in the Prospectus or these subsequent announcements.